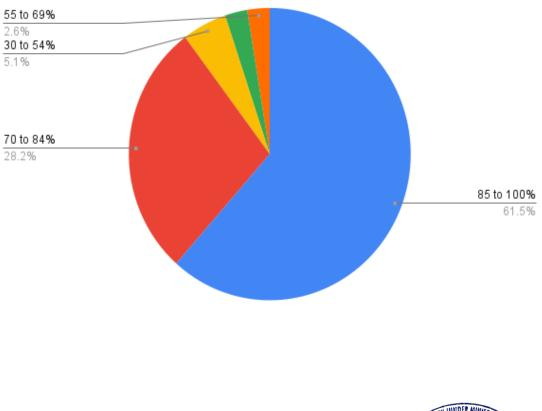
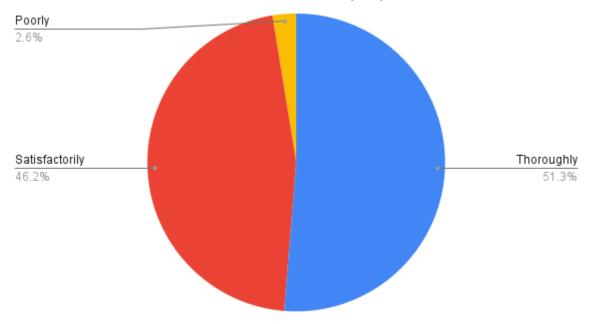
### CENTRAL SANSKRIT UNIVERSITY STUDENTS SATISFACTION SURVEY (SSS), Graphical Analysis 2015-16

Central Sanskrit University Guruvyoor Campus undertook the students satisfaction survey among the students through online mode, apart from the general feedback process, to consolidate the students response on the teaching learning methods adopted by the Campus. This survey include the questionnare as recommented by NAAC. Following are the observations and analysis on this Students Satisfaction Survey conducted.



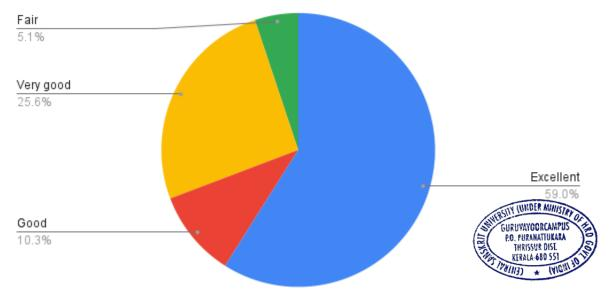
Count of 1. How much of the syllabus was covered in the class?

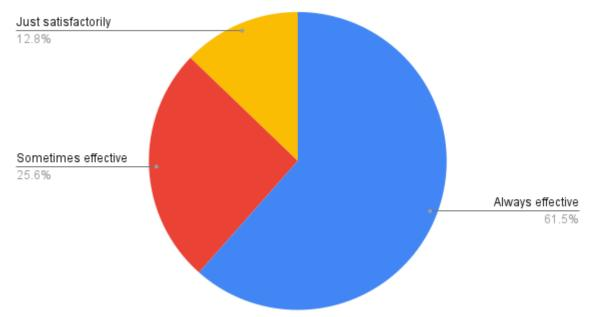




# Count of 2. How well did the teachers prepare for the classes?

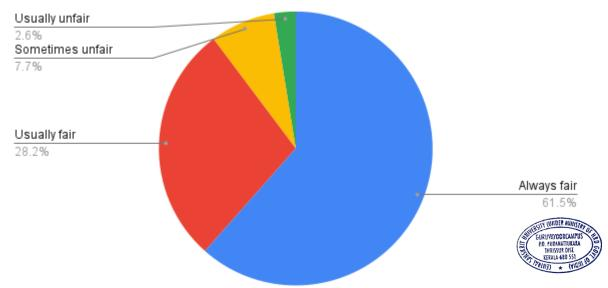
Count of 3. The teacher's approach to teaching can best be described as -



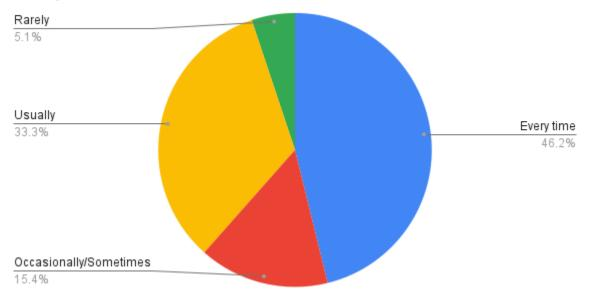


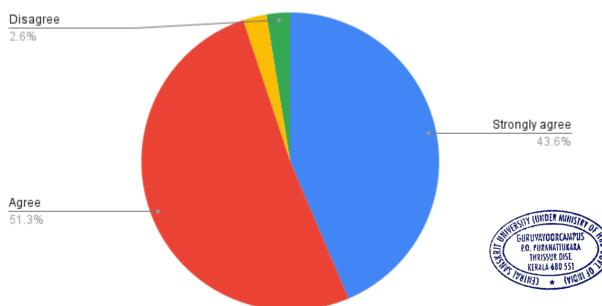
## Count of 4. How well were the teachers able to communicate?

Count of 5. Fairness of the internal evaluation process by the teachers



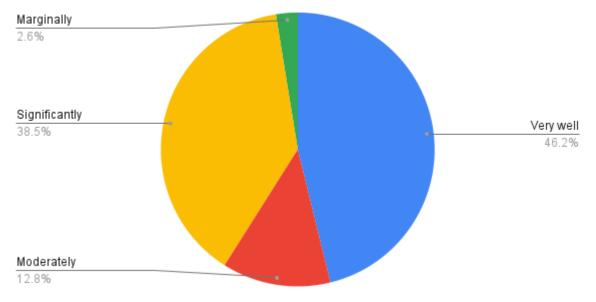
Count of 6. Was your performance in assignments discussed with you?



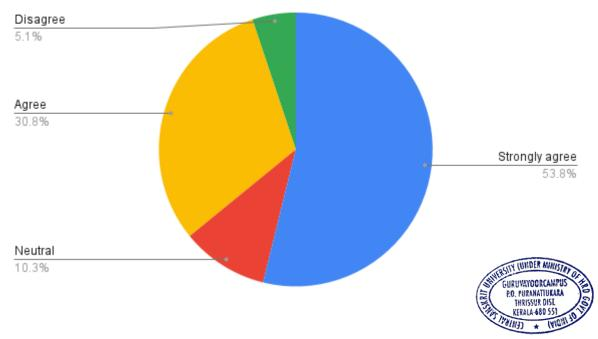


Count of 7. Teachers Gives reading and reference materials.

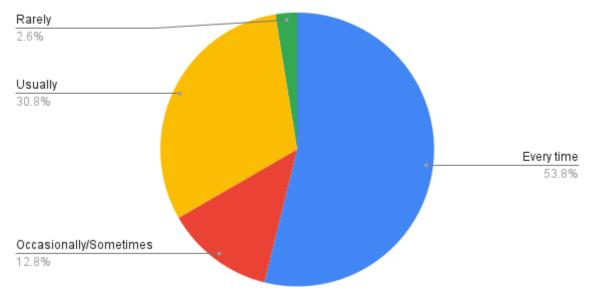
Count of 8. The teaching and mentoring process in your institution facilitates you in cognitive, social andemotional



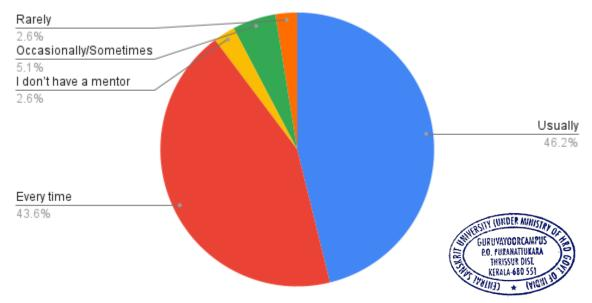
Count of 9. The institution provides multiple opportunities to learn and grow.



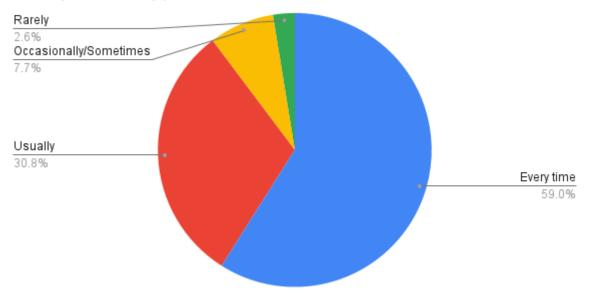
Count of 10 . Teachers inform you about your expected competencies, course outcomes and programmeoutcomes.



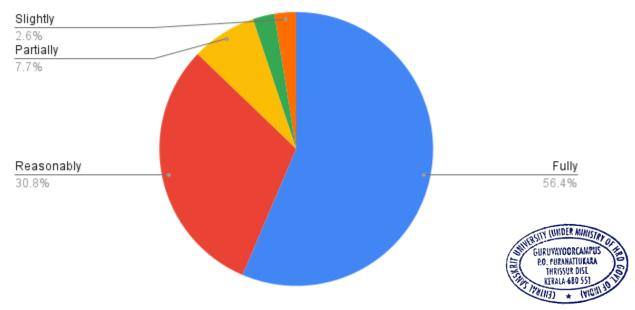
Count of 11. Your teacher does a necessary follow-up with an assigned task to you.



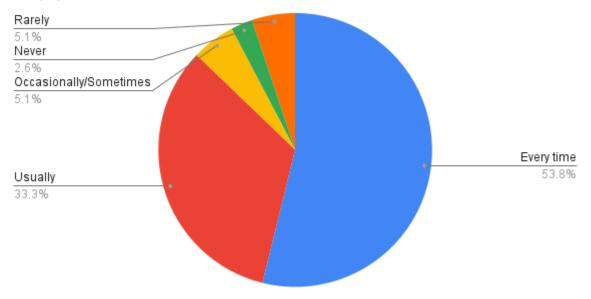
Count of 12. The teachers illustrate the concepts through examples and applications.



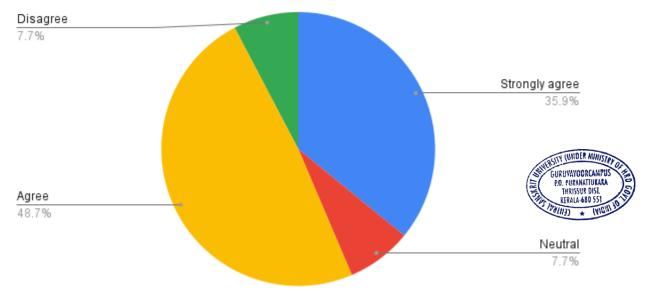
Count of 13. The teachers identify your strengths and encourage you with providing right level ofchallenges

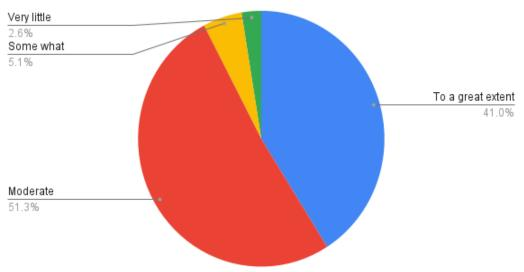


Count of 14. Teachers are able to identify your weaknesses and help you to overcome them



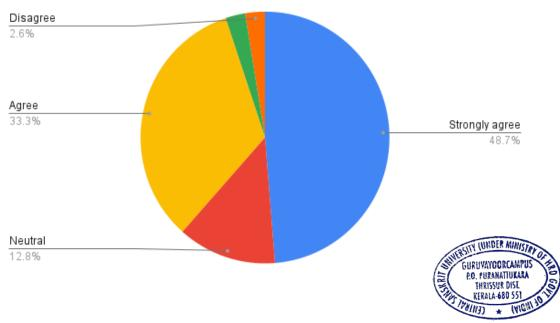
Count of 15. The institution makes effort to engage students in the monitoring, review and continuousquality improvement of the



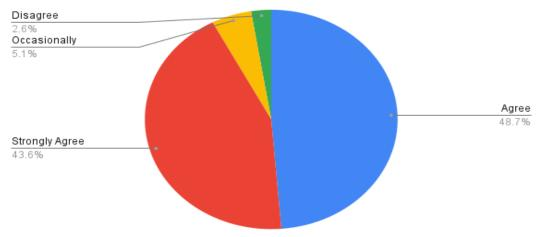


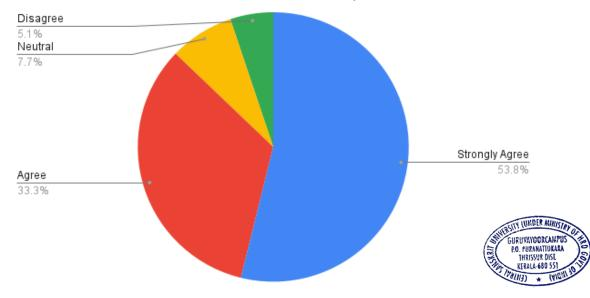
Count of 16. The institute/ teachers use student centric methods, such as experiential learning, participative learning and

Count of 17. Teachers encourage you to participate in extracurricular activities.

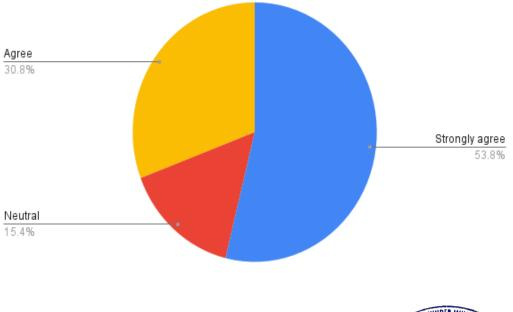


Count of 18. Teachers creat a classroom environment suitable for learning.





Count of 19. Are Teachers a source of inspiration to students.



Count of 20. The overall quality of teaching-learning process in your institute is very good.



Summary of suggestions provided by the students during Students Satisfaction survey 2015-16 and the action taken/ to be taken to improve teaching, learning process

#### **Significant Suggestions:**

- 1. More Career Awareness Program
- 2. Request for more variety food items in the canteen.
- **3.** Frequent coaching camps for sports and games.

### Action Taken:

The suggestions were discussed in IQAC and it was decided to take necessary action to

Implement the suggestions to the extent they are viable.

18/04/2016



Principal Prof. Ch.L.N Sarma